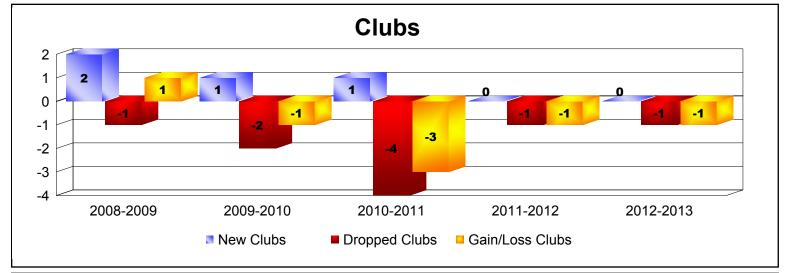
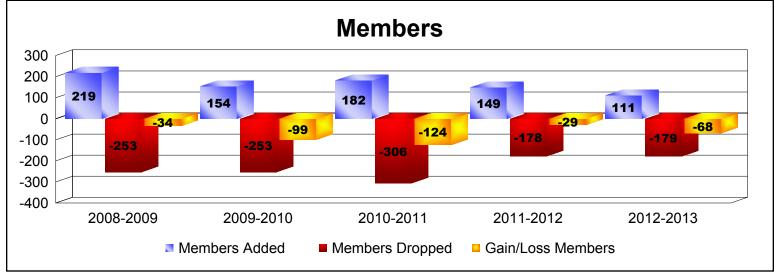
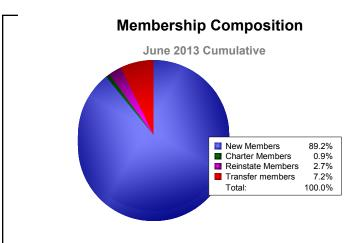
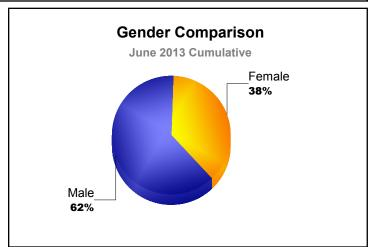
District 36 O As of June 2013 Cumulative

Year	New Clubs	Dropped Clubs	Gain/ Loss Clubs	New Members	Charter Members	Reinstate Members	Transfer Members	Total Member Added	Total Members Dropped	Gain/ Loss Members
2008-2009	2	-1	1	141	46	19	13	219	-253	-34
2009-2010	1	-2	-1	110	21	13	10	154	-253	-99
2010-2011	1	-4	-3	120	25	8	29	182	-306	-124
2011-2012	0	-1	-1	123	0	12	14	149	-178	-29
2012-2013	0	-1	-1	99	1	3	8	111	-179	-68
Average	1	-2	-1	119	19	11	15	163	-234	-71









MBR0065 Page 1 of 1 9/12/2013 11:20:30AM